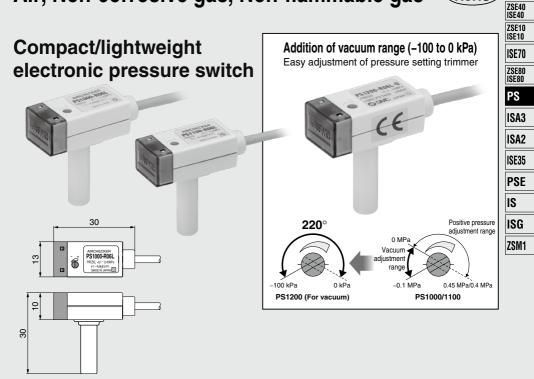
Air Checker: Electronic Pressure Switch PS1000/PS1100/PS1200 Series

(For Positive Pressure)

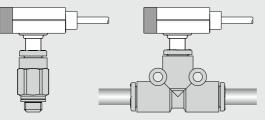
(For Vacuum, Residual Pressure)

(For Vacuum)

Applicable fluid: Air, Non-corrosive gas, Non-flammable gas



Easy mounting Plug-in reducer port for One-touch fittings



High visibility

A large LED display for an easily visible switch

2-wire type

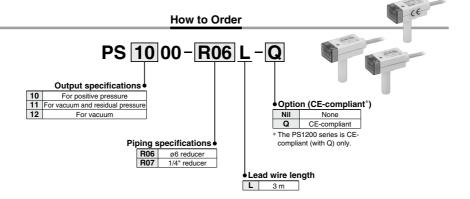
Applicable to either NPN or PNP output

ZSE20 ISE20 ZSE30

ISE30

RoHS

Air Checker: Electronic Pressure Switch PS1000/1100/1200 Series

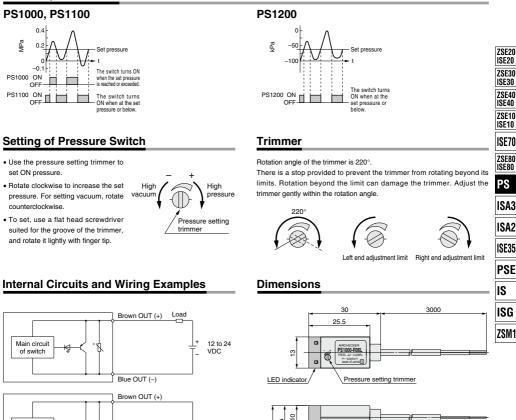


Refer to pages 11 and 12 for Pressure Switch Precautions. For details about the Specific Product Precautions, refer to the Operation Manual on the SMC website, http://www.smcworld.com Click here for details.

Specifications

Model	PS1000	PS1100	PS1200
Switch output	Present pres. ≥ Setting pres.: ON	Present pres. ≥ Setting pres.: ON Present pres. ≤ Setting pres.: ON	
Max. operating pressure	1 MPa		500 kPa
Set pressure range	-0.1 to 0.45 MPa	-0.1 to 0.4 MPa	-100 to 0 kPa
Fluid	Air/Non-corrossive gas/Non-flammable gas		
Indicator light	ON: When red LED turns on		
Temperature characteristics	±3% F.S.		
Repeatability	±1% F.S.		
Hysteresis	4% F.S. or less		10% F.S. or less
Load voltage	12 to 24 VDC ±10%, Ripple (p-p) 10% or less		
Load current	5 to 40 mA		
Leakage current	1 mA or less		
Internal voltage drop	5 V or less		
Operating temperature range	0 to 60°C (No condensation)		
Insulation resistance	$2 \ M\Omega$ or more (500 VDC measured via megohmmeter) between terminals and housing		
Withstand voltage	1000 VAC (in 50/60 Hz) for 1 minute between terminals and housing		
Weight	5 g (Excluding lead wire)		
Port size	R06: ø6 reducer, R07: 1/4" reducer		
Enclosure	IP40		
Lead wire	Grommet oilproof heavy-duty vinyl cable 2 cores, ø2.55, 3 m, Conductor area: 0.18 mm ² , Insulator O.D.: 0.96 mm		
Wetted parts material	Pressured sensor part: Silicon, Body part: PBT, O-ring: HNBR		
Standards	CE (Option), RoHS		

Switch Specifications



⊲

Dimensions

KQ2H/L07-M5

KJ series

Applicable One-touch fittings

KQ2H/L/T/S/Y06-M5

Other KQ2/KS series

ø6 reducer 1/4" reducer

Α

16

16

13

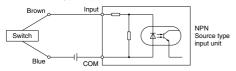
16

Example of connection with a PLC (Sequence controller)

For source type input unit

Main circuit

of switch



For sink type input unit

