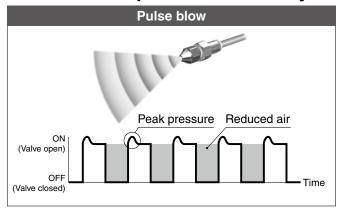
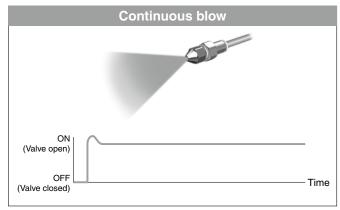
Pulse Blow Valve



The peak pressure of repeatedly colliding air permits efficient blowing.

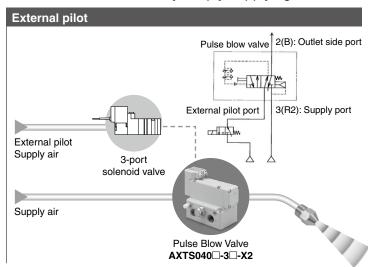
■ Air consumption: Reduced by 50% or more

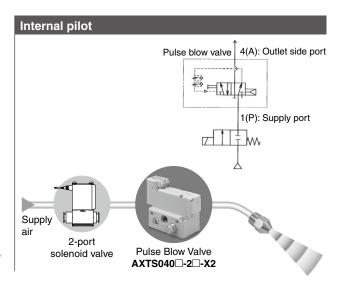




Control for pulse generation is not required.

Pulse blow can be used by simply supplying air.






■ Long service life (200 million cycles or more)

■ Flow rate characteristics

Type of actuation	C [dm ³ /(s·bar)]	b	Cv
External pilot	14	0.18	3.4
Internal pilot	12	0.14	2.9

- ON/OFF time adjustable individually
- Operating pressure range: 0.2 to 1.0 MPa



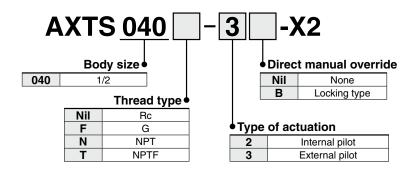
External pilot Internal pilot





AXTS040 □ - □ □ - *X2*

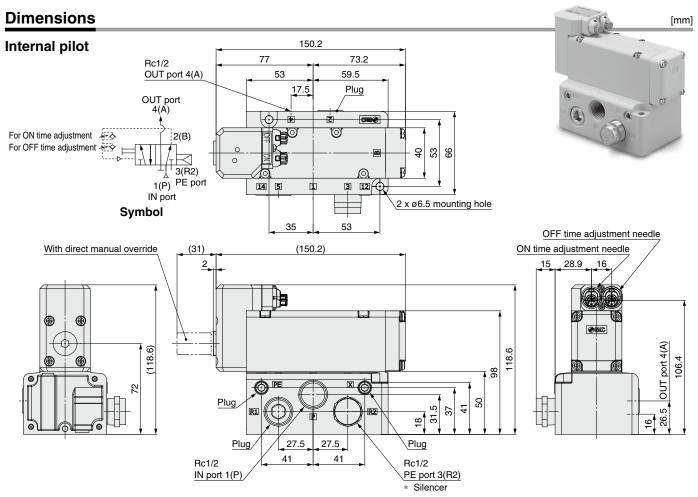
How to Order



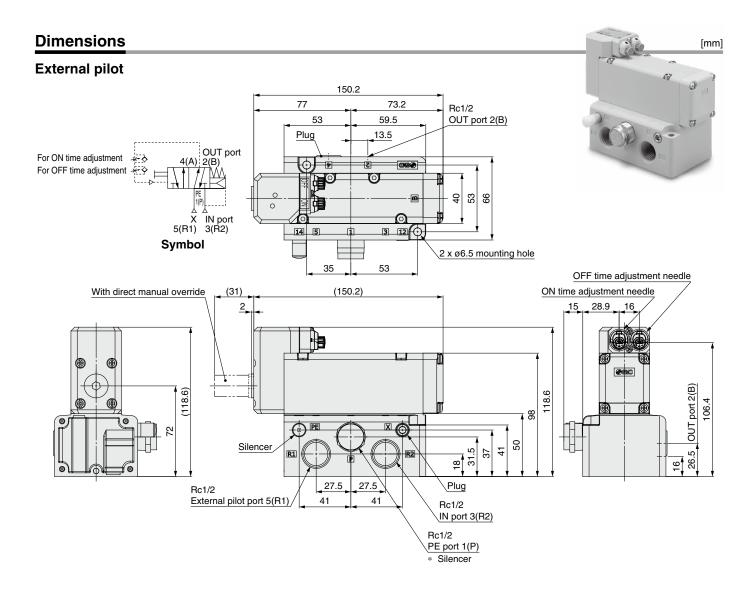
Specifications

Model		AXTS040□-2□-X2	AXTS040□-3□-X2	
Type of actuation		Internal pilot	External pilot	
Valve construction		Metal seal		
Fluid		Air		
Operating pressure range		0.2 to 1.0 MPa	0 to 1.0 MPa	
External pilot air pressure		_	0.2 to 1.0 MPa*1	
Frequency adjustment range		1 to 5 Hz	1 to 8 Hz	
Proof pressure		1.5 MPa		
Ambient and fluid temperatures		−10 to 50°C		
Lubrication		Not required		
Flow rate characteristics (IN port → OUT port)	C [dm³/(s·bar)]	12	14	
	b	0.14	0.18	
	Cv	2.9	3.4	

^{*1} Set the external pilot pressure higher than the operating pressure.



Pulse Blow Valve **AXTS040** - - **Z**





AXTS040□-□□-X2 Series Specific Product Precautions

Be sure to read this before handling the products. For safety instructions and 2-port solenoid valve for fluid control precautions, refer to the "Handling Precautions for SMC Products" and the "Operation Manual" on the SMC website: https://www.smcworld.com

Precautions

- This is an air-operated product. If used under conditions where the flow rate is high and there are no pressure drops during operation, there will be no differential pressure inside the valve and it may fail to operate properly as a result.
- The operation frequency fluctuates depending on the operating conditions. Aside from the adjustment needle, the following conditions largely affect the operating frequency.
 Therefore, if adjustment cannot be made by the needle alone, try making adjustments to the following conditions.

Operation frequency	High	\rightarrow	Low
① Inlet side piping diameter ≥ Outlet side piping diameter	The inlet side piping diameter has no effect on the operation frequency.		
② Inlet side piping diameter < Outlet side piping diameter	Inlet side piping diameter Large Small		
③ Outlet side piping*1	Small	Bore size	Large
Outlet side piping	Long	Length	Short
④ Supply pressure (External pilot pressure)	High	Pressure	Low
⑤ Nozzle	Small	Bore size	Large

^{*1} Blow air may not become pulse air depending on the volume of the downstream. Keep the product close to the nozzle as much as possible.

Internal Pilot Type

AXTS040□-2□-X2

- When an air gun and a pressure regulator are connected to OUT port, the back pressure of the OUT port will be high. Therefore, the product cannot be used.
- When a vacuum ejector and a suction filter are connected to the OUT port, the back pressure of the OUT port will increase due to the clogging of the filter during operation.
 As this will result in unstable operation, the product cannot be used. Please use the external pilot type, which is generally not affected by back pressure.

External Pilot Type

AXTS040□-3□-X2

- Use an External pilot pressure higher than IN port pressure.
- For the external pilot type, pulse air is only generated while the pilot air is being supplied. The blow is stopped by the return spring when the pilot air is not being supplied. However, due to the metal seal construction, zero air leakage cannot be guaranteed.
- When the product is used in a condition where the OUT port back pressure varies, for example, vacuum ejector and / or suction filter is connected to the OUT port, please consider that the operation frequency will be changed.



