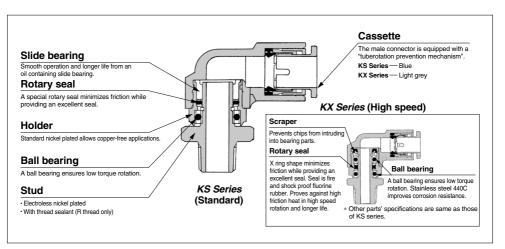
# Rotary One-touch Fittings Standard Type/High Speed Type







Low torque rotation type Rotary One-touch fittings Applicable to use for oscillating and rotating sections in robots.

Copper-free specifications Brass parts are all electroless nickel plated. Sealant is standard.



## **Applicable Tubing**

Tubing material	FEP, PFA, Nylon, Soft nylon, Polyurethane
Tubing O.D.	ø4, ø6, ø8, ø10, ø12

#### **Specifications**

Fluid	Air
Operating pressure range (1)	-100 kPa to 1 MPa
Proof pressure	3 MPa
Ambient and fluid temperature	-5 to 60°C (No freezing)
Thread	JIS B 0203 (Taper thread for piping), JIS B 0205 (Metric coarse thread)

Note 1) Please avoid using in a vacuum holding application such as a leak tester, since there is leakage.

Also, when using in a vacuum, grease may enter the inside due to the nature of its construction.

### Rotating Torque/Allowable Number of Rotations

Applicable tubing O	.D.	ø <b>4</b>	ø <b>6</b>	ø <b>8</b>	ø10	ø <b>12</b>
Rotating torque (N·m) (2)	0.006	0.012	0.014	0.020	0.022	
Allowable number of rotations(S <sup>-1</sup> ) (3)	KS Series	8.4	8.4	6.7	5	4.2
Allowable number of foldions(3 -) (5)	KX Series	25	20	20	16.7	16.7

Note 2) Rotating torque under pressure 0.5 MPa Note 3) Number of rotations per second

#### **Principal Parts Material**

i ililoipai i aito materiai								
Principal parts	KS Series	KX Series						
Body	PE	3T						
Stud, Holder, Guide	C3604 (Electroless nickel plated), Stainless st							
Chuck, Retainer	Stainless steel (Stainless steel 304) (Retainer (C	) of KX series: C3604 (electroless nickel plated))						
Collet, Release button, Retaining ring	Polya	Polyacetal						
O-ring, Packing	NE	3R						
Rotary seal	NBR	FKM						
Slide bearing	Oil-containing polyacetal	_						
Scraper	_	NBR						
Ball bearing	Bearing steel	Stainless steel 440C						
Gasket	Stainless ste	el 304, NBR						



## Rotary One-touch Fitting KS/KX Series

#### KS Series/KX Series

Model	Connection thread	Applicable tubing O.D. (mm)										
Model	Connection thread	ø <b>4</b>	ø6	ø <b>8</b>	ø10	ø12						
Male connector	M5 x 0.8											
KSH KXH	M6 x 1	_										
	R 1/8	-	+	_								
	R 1/4	+	+	-	+							
	R 3/8			-	+	•						
	R 1/2				•	•						
Male elbow KSL KXL	M5 x 0.8	+	_									
	M6 x 1	<u> </u>	$\uparrow$									
Name of Street	R 1/8	1	Ť	Ť								
	R 1/4											
	R ½											

## **⚠** Precautions

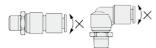
Be sure to read this before handling the products.

Refer to back page 50 for Safety Instructions and pages 13 to 17

for Fittings and Tubing Precautions.

## **⚠** Caution

 Implement the tube piping in such a way that lateral load should not be applied on the ball bearings at the rotating part, otherwise it may adversely affect the life expectancy.
 A flexible polyurethane tube is recommended when lateral load is applied.



- Do not use in an environment where it will be exposed to water.Contact with water will cause outflow of the lubricating oil used in the ball bearings, and adversely affect rotating performance and equipment lifespan.
- 3. Fluorine grease is used on the rotating portions.

KQ2

KQB2

KM

KF M

H/DL L/LL

KK

KK130

DM KDM

KB

KR

KA KQG2

KG

KFG2

MS

KKA KP

LQ

MQR

IDK

## KS/KX Series

## Male connector: KSH (Standard)

wate confidence.	(3)	Starius	aiu)								
<m5, m6=""></m5,>	Applicable tubing O.D. (mm)	Connection thread R M	Model	(width across flats)	D1	D2	L	<b>A</b> *	M	Min. port size	Ľ
		M5 x 0.8	KSH04-M5	8			36.5	33	16		Г
	4	M6 x 1	KSH04-M6	"	10.4	12	37	33		2.5	ı
		1/8	KSH04-01S	12			37.1	34			l
	6	M5 x 0.8	KSH06-M5	8	12.8	14	37.5	33.5		2.5	Г
		M6 x 1	KSH06-M6	l °			38	34	17	3	
		1/8	KSH06-01S	14	12.0	'	38.6	35.5		4	١.
100		1/4	KSH06-02S	'4			42	36.5		7	
.п.		1/8	KSH08-01S				43.1	40	18.5		l
<r></r>	8	1/4	KSH08-02S	17	15.2	17	46.5	41		6	1
Control of the last of the las		3/8	KSH08-03S				46.9	41.5			
		1/4	KSH10-02S				53.5	48			l
	10	3/8	KSH10-03S	22	18.5	22	53.9	48.5	21	7	1
		1/2	KSH10-04S				56.6	49.5			
陈 录 灏	12	3/8	KSH12-03S	24	20.9	24	55.9	50.5	22	8	l.
-	12	1/2	KSH12-04S	04S 24			59.1	52		٥	Ι.

<sup>24 20.9 24 55.9 50.5</sup> 59.1 52 8 92 \* Reference dimensions after R thread installation.

Min. Effective area

size Nylon Urethane

4.0 40 14

2.5 4.0 4.0

46.1 46.1 (g)

9

12

23 23

55

75

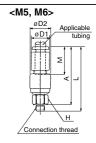
10.4 10.4

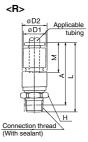
port (mm<sup>2</sup>)

> 3 5.6 5.6 17

6 26.1 18.0 29 37

7 36.3 29.5 63 81





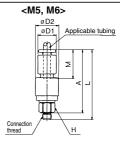
## Male Connector: KXH (High speed)

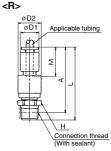
<m5,< th=""><th>M6&gt;</th></m5,<>	M6>
i	-
- 1	K
_	



		. ,													
Applicable tubing O.D. (mm)	Connection thread R M	Model	(width across flats)	D1	D2	L	<b>A</b> *	М	Min. port size	Effectiv (mi Nylon	m²)	Weight (g)			
	M5 x 0.8	KXH04-M5	8		4 13	38.5	35				4.0	11			
4	M6 x 1	KXH04-M6	L u	10.4		39	33	16	2.5	4.0		L			
	1/8	KXH04-01S	12			39.1	36					16			
	M5 x 0.8	KXH06-M5	8			39.5			2.5	4.0	4.0	15			
6	M6 x 1	KXH06-M6	l °	12.8	15.5	40	36	17	3	5.6	5.6	13			
U	1/8	KXH06-01S	14		12.0	12.0	14.0	15.5	41.1	38	' '	4	10.4	10.4	20
	1/4	KXH06-02S	'-			44.5	39		4	10.4	10.4	26			
	1/8	KXH08-01S				45.1	42					28			
8	1/4	KXH08-02S	17	15.2		48.5	43	18.5	6	26.1	18.0	34			
	3/8	KXH08-03S				48.9	44					42			
	1/4	KXH10-02S				57.5	52					68			
10	3/8	KXH10-03S	22	18.5	24.5	57.9	52	21	7	36.3	29.5	76			
	1/2	KXH10-04S	]			61.1	53					94			
10	3/8	KXH12-03S	24		07.5	58.9	54		_		46.1	88			
12	1/2	KXH12-04S	24	20.9	27.5	62.1	55	22	8	46.1		105			

<sup>\*</sup> Reference dimensions after R thread installation.





Click here for applicable color caps.

# Rotary One-touch Fitting KS/KX Series

## Union Elbow: KSL (Standard)

<m5, m6=""></m5,>	Applicable tubing O.D.	Connection thread R	Model	H (width across	D1	D1 D2		L2	A *		Min. port			Weight	
A CONTRACTOR OF THE PARTY OF TH	(mm)	M		flats)							size	Nylon	Urethane	(g)	(9)
		M5 x 0.8	KSL04-M5	8	,			20.5	22					9	
	4	M6 x 1	KSL04-M6	l °	10.4	12	21	21	22	22   16	2.5	3.5	3.5	9	
THE REAL PROPERTY.		1/8	KSL04-01S	12				21.1	23.5					14	
Tana T		M5 x 0.8	KSL06-M5	8				21	23.5		2.5	3.5	3.5	12	T
	6	M6 x 1	KSL06-M6	l °	12.8	14	23	21.5	24	17	3	5.0	5.0	12	
	0	1/8	KSL06-01S	14			23	22.1	25.5		4	8.6	8.6	17	
		1/4	KSL06-02S				25.5	26.5		4	0.0	0.0	23	2	
<r></r>		1/8	KSL08-01S		17 15.2			25.6	30		6	21.6	14.9	23	
3112	8	1/4	KSL08-02S	17		17	26	29	31	18.5				29	
		3/8	KSL08-03S	1				29.9	32					38	L
		1/4	KSL10-02S					33.5	37.5					56	
N MARKAGON TO	10	3/8	KSL10-03S	22	18.5	22	31.5	33.9	38	21	7	30.5	25.0	64	
10 m H		1/2	KSL10-04S	]				37.1	39.5	1				82	
	12	3/8	KSL12-03S	24	20.0	24	34	35.4	40.5	22	8	25 1	35.1	76	
	12	1/2	KSL12-04S	24	20.9	24	34	38.6	42	122	l °	JO. 1	35.1	93	
					* R	efere	ence	dime	nsions	afte	r R t	hread	installa	ation.	

<M5, M6>
L1

M

Applicable tubing

H

Connection thread

KQ2

KQB2

KM

KF

KB

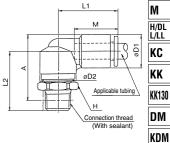
KR

KA KQG2 KG

KFG2 MS

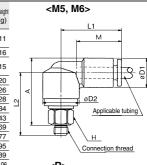
KKA KP LQ MQR

IDK



## Male Elbow: KXL (High speed)

<m5, m6=""></m5,>	Applicable tubing O.D.	Connection thread	Model	H (width	D1	D2	L1	L2	A *	м	Min.	4 2		Weight		
	(mm)	R M	Wiodo.	across flats)	Γ.		Ι-:			···	size	Nylon	Urethane	(g)		
		M5 x 0.8	KXL04-M5	- 8				22.5	24					11		
A STATE OF THE PARTY OF THE PAR	4	M6 x 1	KXL04-M6	L°	10.4	13	22	23	3 24	16	2.5	3.5	3.5			
		1/8	KXL04-01S	12				23.1	25					16		
		M5 x 0.8	KXL06-M5	8				23.5	5 26		2.5	3.5	3.5	15		
	6	M6 x 1	KXL06-M6		128	15.5	24	24		17	3	5.0	5.0			
	Ü	1/8	KXL06-01S	- 14		.0.0		24.1	28		4	8.6	8.6	20		
		1/4	KXL06-02S					27.5	29		+	0.0		26		
		1/8	KXL08-01S	17				28.1	32					28		
<r></r>	8	1/4	KXL08-02S		17 1	17   15.2	15.2	18	27	31.5	33	18.5	6	21.6	14.9	34
Annahirana -		3/8	KXL08-03S					31.9	34					43		
		1/4	KXL10-02S	-				37.5	42					69		
	10	3/8	KXL10-03S	22	18.5	24.5	32	37.9		21	7	30.5	25.0	77		
V Comment		1/2	KXL10-04S	_				41.1	43					95		
F 100 F	12	3/8	KXL12-03S	24	20.9	27.5	35	38.9	44	22	8	35.1	35.1	89		
		1/2	KXL12-04S					42.1	45					106		
					* R	efere	nce	dimen	sions	afte	r R ti	nread	installa	tion.		



<r></r>
<u>L1</u>
м -
Applicable tubing  Connection thread (With sealant)

Click here for applicable color caps.